

PRODUCT GUIDE

EDGE PROFILE 300.5102.MAL/WH

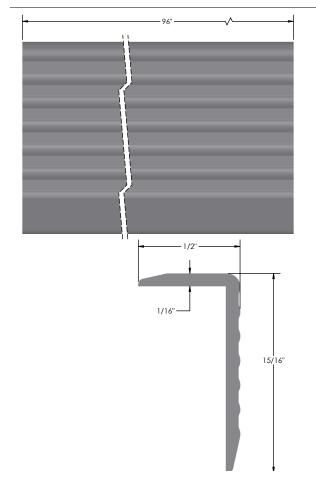
DESCRIPTION & SPECIFICATIONS

The Edge Profile mounts on the edges of the track panels to give track configurations a clean finish. Can be cut to suit any track height.

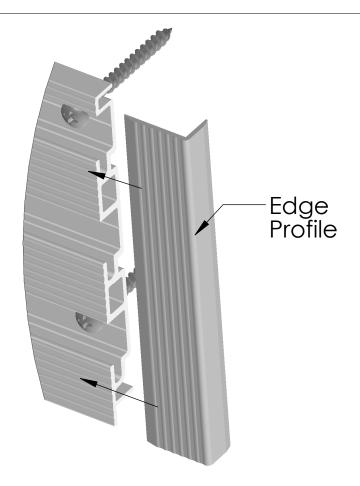
SIZE & CAPACITY | 96"



Matte Aluminum, White.







INSTRUCTIONS & SPECIFICATIONS

STEP 1: Apply Edge Profile Tape to back side of the Edge Profile. STEP 2: Press the Edge Profile firmly against the track edges.

- Edge Mounting Tape 300.5402 required to mount.

FINISH	CODE (FIN)		
MATTE ALUMINUM	MAL		
WHITE	WH		

Storage Accessories. Differentiated by Design.



PRODUCT GUIDE


TRACK SYSTEM MATTE ALUMINUM/WHITE

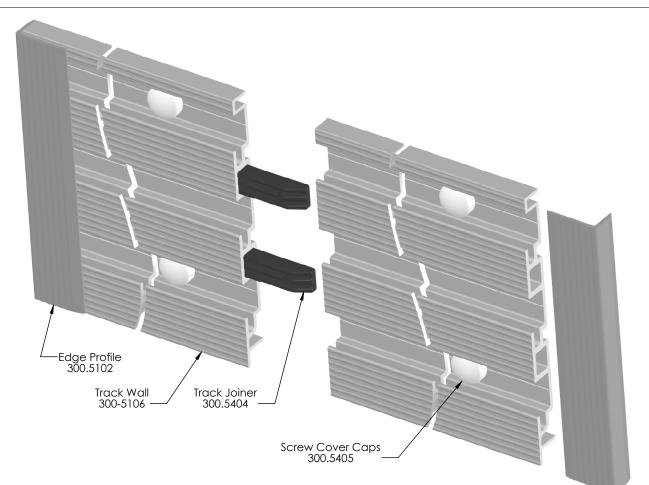
DESCRIPTION & SPECIFICATIONS

The TAG track system is the perfect solution for organizing your garage, office, closet and other areas with specialized hooks. The track replaces the outdated and unsightly pegboard system with functionality and aesthetics.

AVAILABLE FINISHES

Matte Aluminum, White.





TRACK COMPONENTS & INSTALL HARDWARE									
COMPONENT	ITEM CODE	COLOR CODE	DESCRIPTION	COMPONENT	ITEM CODE	COLOR CODE	DESCRIPTION		
FUSION TRACK	300.5106	MAL/WH	HOLDS HOOKS	EDGE MOUNTING TAPE	300.5402	CLR	MOUNT EDGE PROFILE		
EDGE PROFILE	300.5102	MAL/WH	FINISHES TRACK EDGES	PAINTED INSTALL SCREW	300.5401	MAL	INSTALL TRACK PANEL		
SCREW COVER STRIP	300.5109	MAL/WH	CONCEALS SCREWS	HINGED SCREW CAPS	300.5405	MAL/WH	CONCEAL SCREWS		
TRACK JOINER	300.5404	BLK	JOINS TRACK PANELS	END CAPS	300.5403	BLK/WH	FINISH TRACK PANEL EDGES		

Storage Accessories. Differentiated by Design.

www.TAGHardware.com