

PRODUCT GUIDE


COVER CAP - HEAVY DUTY 300.5200.BLK/MAL

DESCRIPTION & SPECIFICATIONS

The Heavy Duty Cover Cap attaches the hook to the track and creates an attractive look. Caps can be custom branded to feature the name or lo-go-type of your closet shop.

| SIZE & CAPACITY Heavy Duty | |
|------------------------------|--|
| | |
| Matte Aluminum, Black. | |





INSTRUCTIONS & SPECIFICATIONS

STEP 1: Align the cap with the slots on the hook base. STEP 2: Press the cap into the slots. Hook is now fixed in place.

| FINISH | CODE (FIN) | | |
|----------------|------------|--|--|
| MATTE ALUMINUM | MAL | | |
| BLACK | BLK | | |

Storage Accessories. Differentiated by Design.

www.TAGHardware.com



PRODUCT GUIDE


TRACK SYSTEM MATTE ALUMINUM/WHITE

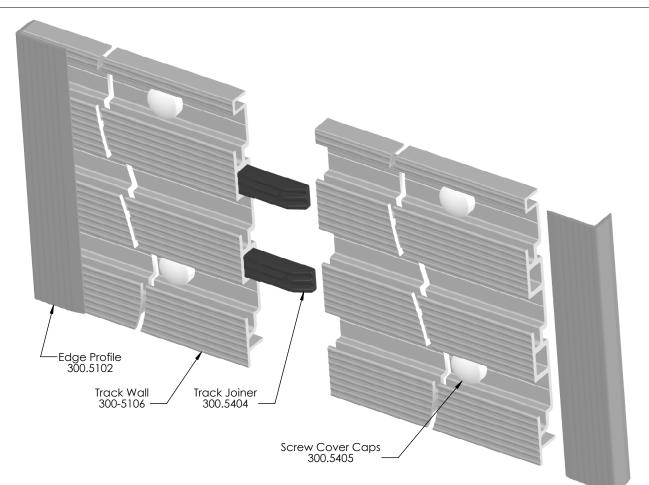
DESCRIPTION & SPECIFICATIONS

The TAG track system is the perfect solution for organizing your garage, office, closet and other areas with specialized hooks. The track replaces the outdated and unsightly pegboard system with functionality and aesthetics.

AVAILABLE FINISHES

Matte Aluminum, White.





| TRACK COMPONENTS & INSTALL HARDWARE | | | | | | | | | |
|-------------------------------------|-----------|------------|----------------------|-----------------------|-----------|------------|--------------------------|--|--|
| COMPONENT | ITEM CODE | COLOR CODE | DESCRIPTION | COMPONENT | ITEM CODE | COLOR CODE | DESCRIPTION | | |
| FUSION TRACK | 300.5106 | MAL/WH | HOLDS HOOKS | EDGE MOUNTING TAPE | 300.5402 | CLR | MOUNT EDGE PROFILE | | |
| EDGE PROFILE | 300.5102 | MAL/WH | FINISHES TRACK EDGES | PAINTED INSTALL SCREW | 300.5401 | MAL | INSTALL TRACK PANEL | | |
| SCREW COVER STRIP | 300.5109 | MAL/WH | CONCEALS SCREWS | HINGED SCREW CAPS | 300.5405 | MAL/WH | CONCEAL SCREWS | | |
| TRACK JOINER | 300.5404 | BLK | JOINS TRACK PANELS | END CAPS | 300.5403 | BLK/WH | FINISH TRACK PANEL EDGES | | |

Storage Accessories. Differentiated by Design.

www.TAGHardware.com