

## **PRODUCT GUIDE**

## CAPPED POLE CUP 300.3037.[FIN]

## **DESCRIPTION & SPECIFICATIONS**

These pole cups feature a patented design that completely covers the ends of the Capped Closet Pole, leaving no sharp ends or hardware exposed.

SIZE & CAPACITY One Size

**AVAILABLE FINISHES** 







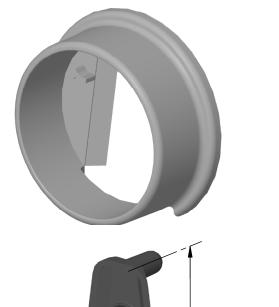


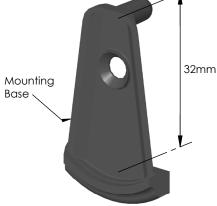


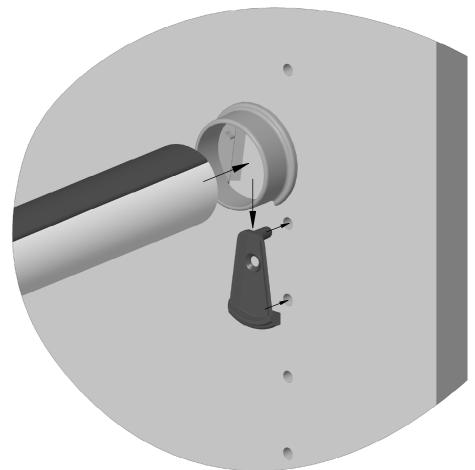


Matte Aluminum, Polished Chrome, Matte Nickel, Oil Rubbed Bronze, Matte Brass, Polished Brass.









## **INSTRUCTIONS & SPECIFICATIONS**

STEP 1: Remove the mounting base from the pole cups.

STEP 2: Mount the bases into the system holes at the desired height.

STEP 3: Place the cups onto the end of the capped closet pole.

STEP 4: Drop the pole with cups down into the cup bases.

- Use 2 to mount Capped Closet Pole 300.3047.

FINISH	CODE (FIN)
MATTE ALUMINUM	MAL
POLISHED CHROME	CR
MATTE NICKLE	MNL
OIL RUBBED BRONZE	ORB
MATTE BRASS	MBS
POLISHED BRASS	BS