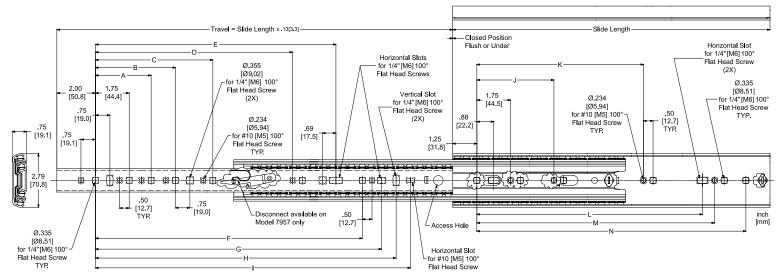


# MODELS 7950/7957

**Applications:** The 7900 series is ideal for pull-out trays, shelves, or drawers for equipment or supply storage in utility and emergency vehicles; stationary industrial storage including tool or equipment boxes; or in machinery or manufacturing carriages, such as ATMs or vending machines.

Heavy-duty slide series
Up to 350 lb. [159 kg.] load capacity\*
Drawers up to 42" wide
0.75" [19.1 mm] side space

### Models 7950/7957



Model 7957 shown (with disconnect)

Finishes Bright electro-zinc (C) plating

**Lengths** 12"-36" [305 mm-914 mm]

**Height** 2.79" [71 mm] **Side Space** .75" [19.1 mm]

Travel Full extension

Hardware 1/4" [M6] or #10 [M5] 100° Flat Head Screws

Load 350 lbs. [159 kg.] side mount\*

150 lbs. [68 kg.] flat mount\*

Ball Bearings Carburized steel

Features Model 7950, non-disconnect, silencing

Model 7957, handed lever disconnect

Movement Steel ball bearings

Mounting Side mount, flat mount

Part	Slide	Slide	Α	В	С	D	Е	F	G	н	ī	J	к	L	м	N
Number	Length	Travel					_	•		"			- 1	_		
7950 -12	12.00	12.00								7.06	7.81			7.25	7.88	9.50
7957-12	[304.8]	[304.8]								[179.4]	[198.5]			[184.2]	[200.2]	[241.3]
7950 -14	14.00	14.00								9.06	9.81			9.25	9.88	11.50
7957-14	[355.6]	[355.6]								[230.2]	[249.3]			[235.0]	[251.0]	[292.1]
7950 -16	16.00	16.00	4.25					9.31	10.31	11.06	11.81			11.25	11.88	13.50
7957-16	[406.4]	[406.4]	[108.0]					[236.6]	[262.0]	[281.0]	[300.1]			[285.8]	[301.8]	[342.9]
7950 -18	18.00	18.00	4.25					11.31	12.31	13.06	13.81			13.25	13.88	15.50
7957-18	[457.2]	[457.2]	[108.0]					[287.4]	[312.8]	[331.8]	[350.9]			[336.6]	[352.6]	[393.7]
7950 -20	20.00	20.00	4.25	6.75				13.31	14.31	15.06	15.81			15.25	15.88	17.50
7957-20	[508.0]	[508.0]	[108.0]	[171.5]				[338.2]	[363.6]	[382.6]	[401.7]			[387.4]	[403.4]	[444.5]
7950 -22	22.00	22.00	4.25	6.75			12.94	15.31	16.31	17.06	17.81			17.25	17.88	19.50
7957-22	[558.8]	[558.8]	[108.0]	[171.5]			[328.7]	[389.0]	[414.4]	[433.4]	[452.5]			[438.2]	[454.2]	[495.3]
7950 -24	24.00	24.00	4.25	6.75			14.94	17.31	18.31	19.06	19.81			19.25	19.88	21.50
7957-24	[609.6]	[609.6]	[108.0]	[171.5]			[379.5]	[439.8]	[465.2]	[484.2]	[503.3]			[489.0]	[505.0]	[546.1]
7950 -26	26.00	26.00	4.25	6.75			16.94	19.31	20.31	21.06	21.81			21.25	21.88	23.50
7957-26	[660.4]	[660.4]	[108.0]	[171.5]			[430.3]	[490.6]	[516.0]	[535.0]	[554.1]			[539.8]	[555.8]	[596.9]
7950 -28	28.00	28.00	4.25	6.75			18.94	21.31	22.31	23.06	23.81			23.25	23.88	25.50
7957-28	[711.2]	[711.2]	[108.0]	[171.5]			[481.1]	[541.4]	[566.8]	[585.8]	[604.9]			[590.6]	[606.6]	[647.7]
7950 -30	30.00	30.00	4.25	6.75			20.94	23.31	24.31	25.06	25.81	8.00	18.50	25.25	25.88	27.50
7957-30	[762.0]	[762.0]	[108.0]	[171.5]			[531.9]	[592.2]	[617.6]	[636.6]	[655.7]	[203.2]	[469.9]	[641.4]	[657.4]	[698.5]
7950 -32	32.00	32.00	4.25	6.75			22.94	25.31	26.31	27.06	27.81	8.00	20.50	27.25	27.88	29.50
7957-32	[812.8]	[812.8]	[108.0]	[171.5]			[582.7]	[643.0]	[668.4]	[687.4]	[706.5]	[203.2]	[520.7]	[692.2]	[708.2]	[749.3]
7950 -34	34.00	34.00	4.25	6.75	13.75		24.94	27.31	28.31	29.06	29.81	8.00	22.50	29.25	29.88	31.50
7957-34	[863.6]	[863.6]	[108.0]	[171.5]	[349.3]		[633.5]	[693.8]	[719.2]	[738.2]	[757.3]	[203.2]	[571.5]	[743.0]	[759.0]	[800.1]
7950 -36	36.00	36.00	4.25	6.75	13.75	19.75	26.94	29.31	30.31	31.06	31.81	8.00	24.50	31.25	31.88	33.50
7957-36	[914.4]	[914.4]	[108.0]	[171.5]	[349.3]	[501.7]	[684.3]	[744.6]	[770.0]	[789.0]	[808.1]	[203.2]	[622.3]	[793.8]	[809.8]	[850.9]

<sup>\*</sup> Load Rating based on a 18" slide in a 42" drawer, cycled 10,000 times.

## Installation Instructions

#### **Cabinet Member**

- Separate slide members by lifting up the disconnect levers on both slides (Model 7957 only). Note: Slides are handed. Ensure that the left/right hand drawer member mates with the left/right hand cabinet member to prevent damage when reinserting the drawer members.
- Install cabinet (large) members first with customer-supplied 1/4" [M6] or #10 [M5] 100° angle flat-head screws through the horizontal slots. Be sure slides are parallel. See Figure 1a and 3a for side mounting and Figure 2a and 4a for flat mounting.

### **Drawer Member**

- Install the drawer member with customer-supplied ¼" [M6] or #10 [M5] 100° angle flat-head screws through the vertical slots. Leave all screws loose for final adjustment. See Figure 1b and 2b for disconnect models and Figure 3b and 4b for non-disconnect model.
- Make sure ball bearing retainers in the cabinet side are fully forward. Install drawer into cabinet. Close the drawer (Model 7957 only).
- 5. Open the drawer and adjust slide position until movement is smooth. Tighten all screws. If necessary, use more screws to secure slides and complete installation.

# Slide Ordering Instructions

Complete your slide order for the 7900 series by specifying the following information.

5 Pairs C 795X -16 D

Total Slides Required Slide Finish Slide Model 7950: non-disconnect 7957: lever disconnect Slide Length Polybag Packaging

## Packaging

**Distributor Pack (D):** One pair of slides in a polybag (left and right hand for model 7957). **Mounting hardware not included.** 

Slide lengths 12"–22" are packaged 5 pair per box. Slide lengths 24"–28" are packaged 4 pair per box. Slide lengths 30"–36" are packaged 3 pair per box.

**Bulk Pack (P) Model 7957 (handed):** Left and right hand slides are boxed separately.

Bulk Pack Model 7950 (unhanded): All slides in one box.

Slide lengths 12"–22" are packaged 5 pair per box. Slide lengths 24"–28" are packaged 4 pair per box. Slide lengths 30"–36" are packaged 3 pair per box.

## **Specifications**

Slide members: Cold rolled steel.

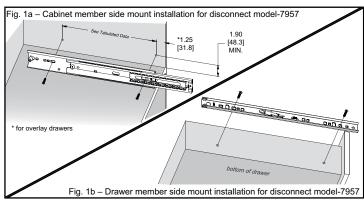
Ball retainers: Cold rolled steel.

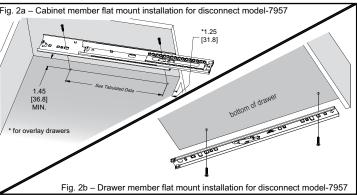
Ball bearings: Carburized steel.

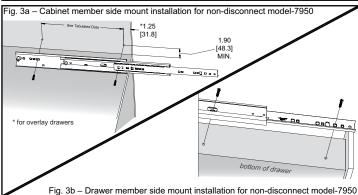
RoHS compliant.

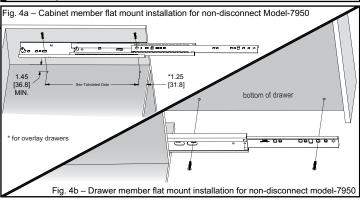
**Note**: Specifications, materials, prices, terms, and delivery are subject to change.

For the most current technical information visit www.accuride.com











ACCURIDE INTERNATIONAL INC.

12311 Shoemaker Avenue Santa Fe Springs, CA 90670

TEL (562) 903-0200 FAX (562) 903-0208 www.accuride.com

Manufacturing, Engineering, and Sales

United States • Germany • Japan • Mexico • United Kingdom • China

Copyright © 2010 Accuride International Inc. 3700-9536(1235)-MK148-R2-1010