

# **MODEL 2109**

Variable Height Keyboard Slide 75 lb. [34 kg.] Capacity\*

APPLICATIONS: Computer keyboards, writing, and pull-out shelves. Use anywhere an adjustable height shelf or shallow drawer is suspended under a work surface. This product is covered by U.S.

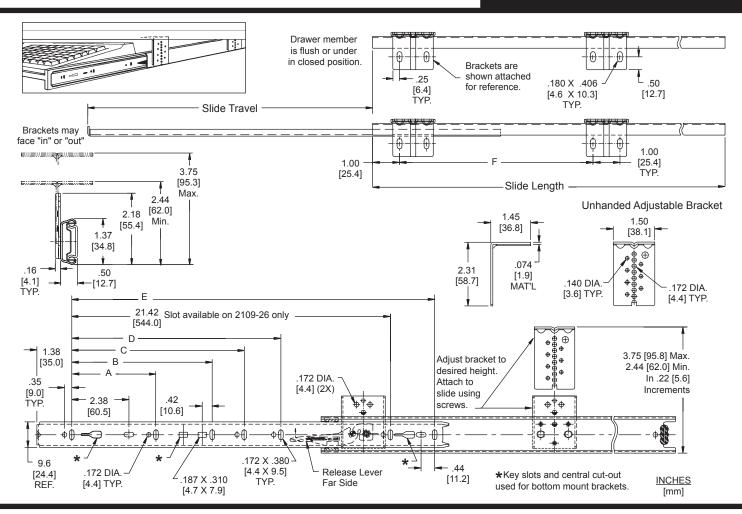
(# 6.145.945) and various foreign

patents issued and/or pending.

# 2109 QUICK REFERENCE

Minimum Depth: 12"

Brackets Inboard: Shelf width + 1-5/16" Brackets Outboard: Shelf width + 3.02"



Finish Bright electro-zinc (C) or black zinc (CB)

Length 12"-28" [300 mm-700 mm]

Travel 3/4 extension

Side Space 1/2" [12.7 mm] (21/32" including bracket)

([16.7 mm including bracket])

Load 75 lbs. [34 kg.] per pair\*

Movement Steel ball bearings

Brackets Variable height, inboard/outboard

Features Detent in and out, lever disconnect,

silencing in and out

Hand Left hand slide shown, right hand slide

opposite

\* Based on an 18" slide on a 16" wide drawer cycled 50,000 times.

Part Number	Slide Length	Travel	Α	В	С	D	E	F
2109-12	11.81 [300]	8.08 [205]	3.78 [96]				9.53 [242]	8.50 [215.9]
2109-14	13.78 [350]	10.25 [260]	5.04 [128]				11.50 [292]	8.50 [215.9]
2109-16	15.75 [400]	11.05 [281]	5.04 [128]				13.47 [342]	8.50 [215.9]
2109-18	17.72 [450]	13.02 [331]	5.04 [128]	8.82 [224]			15.43 [392]	8.50 [215.9]
2109-20	19.69 [500]	14.79 [376]	5.04 [128]	8.82 [224]			17.40 [442]	11.50 [292.1]
2109-22	21.65 [550]	16.34 [415]	5.04 [128]	8.82 [224]	12.60 [320]		19.37 [492]	11.50 [292.1]
2109-24	23.62 [600]	17.74 [451]	5.04 [128]	8.82 [224]	12.60 [320]		21.34 [542]	11.50 [292.1]
2109-26	25.59 [650]	19.20 [488]	5.04 [128]	8.82 [224]	12.60 [320]	16.38 [416]	23.31 [592]	16.50 [419.1]
2109-28	27.56 [700]	20.70 [526]	5.04 [128]	8.82 [224]	11.34 [288]	16.38 [416]	25.28 [642]	16.50 [419.1]

#### Installation Instructions

#### **Shelf/Drawer Member**

- Separate slide members by lifting up or pressing down the release lever.
- Locate the screw holes on the shelf/drawer 1-5/8" [41.3] minimum below the underside of the desk top for bracket at its lowest position. See Figure 3.

**NOTE:** Mounting bracket adjusts vertically in 7/32" [.22] increments. See Figure 2.

 Position the front of the slide member 1/8" [3.2] behind the shelf/drawer front. Install initial mounting screws through vertical mounting slots. Secure with #8 pan head screws. See Figure 1.

#### **Cabinet Member**

- Attach brackets to slide at desired height and position (inboard or outboard) using self-tapping screws.
  Cabinet member to be mounted parallel to shelf/drawer sides.
- 2. Position slide so the front of the cabinet member is 1/8" [3.2] behind the shelf/drawer front when the drawer is in the closed position.
- Locate screw holes for mounting brackets on the underside of desk top (or equivalent mounting surface).
  Refer to chart on front (Column F) for this dimension.
  See Figure 3.

## For Brackets Facing Out

Use the shelf/drawer width **plus** 3.02" [76.7] for bracket screw hole centers. See Figure 2.

### For Brackets Facing In

Use the shelf/drawer width **minus** 5/8" [16.0] for bracket screw hole centers. See Figure 2.

NOTE: Tighten bracket screws on one side, then open and close (cycle) drawer a few times to be certain the slides have self adjusted to a parallel movement and are moving freely. Tighten bracket screws on the other side.

 Adjust height of shelf/drawer and install remaining screws in the moving member.

## Slide Ordering Information

Complete your slide order for Accuride Model 2109 by specifying the following:


	100 Pall	$\overline{c}$	<u> 2109</u>	- <u>10</u>	브
Total Slides Required ———					
Slide Finish —					
Slide Model ————					
Slide Length —					
Polybag Packaging (Includes I	Bracket Ki	t) ·			

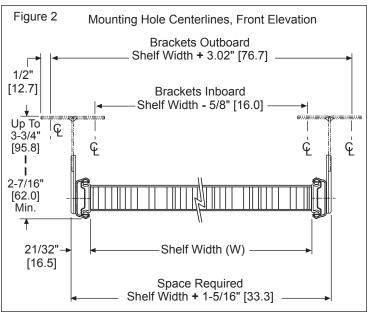
100 Dair C 2100

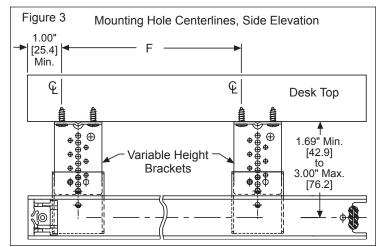
#### **Packaging**

**Distributor (D) Pack:** Polybag contains 1 pair of slides and 1 bracket mounting kit. C finish orders include zinc finish bracket kit; CB finish orders include black finish bracket kit. Bracket kit includes 4 mounting brackets, bracket mounting screws, and slide mounting screws.

Slide lengths 12"–22" are packaged 10 pair per box. Slide lengths 24"–28" are packaged 5 pair per box.







## **Packaging**

Slide members: Cold rolled steel Ball retainers: Cold rolled steel Ball bearings: Carburized steel

NOTE: Specifications, materials, prices, terms, and delivery are

subject to change without notice.



ACCURIDE INTERNATIONAL INC.

12311 Shoemaker Avenue Santa Fe Springs, CA 90670

TEL (562) 903-0200 FAX (562) 903-0208 www.accuride.com

Manufacturing, Engineering, and Sales

United States • Germany • Japan • Mexico • United Kingdom • China

Copyright © 2007 Accuride International Inc. 3700-9438(1078)-MK024-R4-0907