
ENGAGE product manual



TAG Hardware Systems Ltd. 100 - 19072 26th Avenue Surrey, BC Canada V3Z 3V7

Telephone (604) 542-4888 Fax (604) 542-4884

Storage | Differentiated by Design.

TAGHardware.com

ENGAGE table of contents



HARDWAR

Engage Collection Description

The latest in closet innovation from TAG Hardware.

4

Engage Collection Products

Collapsible Storage Boxes 4/ Jewelry Organizer 6/ Divided Shelf 8/ Folding Station 10/ Lingerie Drawer 12/ Divided Deep Drawers 14/ Shoe Organizer 16/ Laundry Organizer 18/ Pant Organizer 20/ Signature Pole 22/

Installation Guide

Removing Slides from Frame 24/

Installing drawer face adapters 25/ Installing the slides and mounting the frame 26/



Hafele

Resources 27/



Configurations

Configurations 28/

We are excited to announce the latest in closet innovations from TAG Hardware, the ENGAGE product line. This storage system has been created with your customers in mind, as it is customizable and can adapt to the various storage needs of your client.

The collection consists of a full line of collapsible storage boxes, pull outs with divided jewelry & lingerie organizers, fabric baskets, laundry hampers and pant-racks. The pull-out accessories feature an aluminum frame with an adapter that allows for a drawer face to be front face mounted. These frames also include soft-close under mount slides as standard.

This rich fabric material (available in 2 finishes –Slate or Beach), featuring a timeless pattern, is used as an accent throughout the collection. This material beautifully complements any combination of finishes. The ENGAGE aluminum frames are available in Matte Aluminum, Matte Nickel or Oil Rubbed Bronze finishes.

The design of this line blends a luxurious mix of materials; including: fabrics, clean anodized aluminum and textured wood accents.

ENGAGE storage box



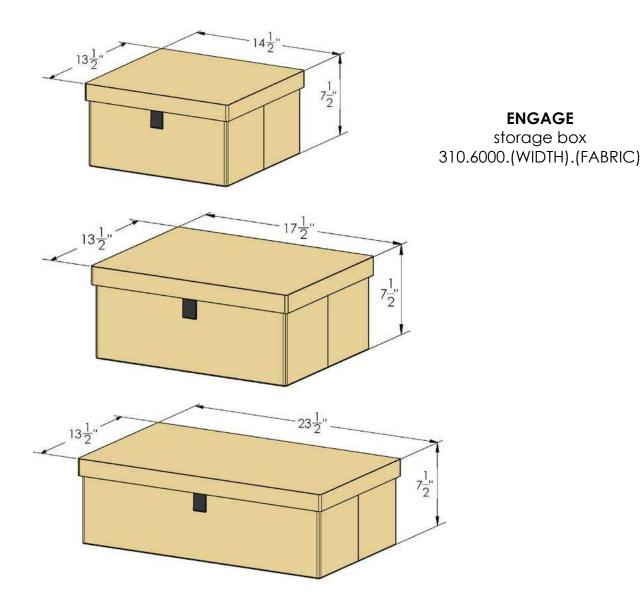
Features:

TAG

- Configured for miscellaneous items such as seasonal wear and small accessories.
- All are 7" tall, fitting perfectly on the top shelf of an 86" high closet, given an 8 ft ceiling.

• Provide your customer with quality boxes that coordinate and compliment the esthetic of your closet design. They also collapse, allowing for efficient storage when not in use.







Product Options:

(18")


(24"

WIDTH: (15")





ENGAGE jewelry organizer





18" JEWELRY ORGANIZER 3 DEEP X 5 WIDE = 15 SPACES

TAG HARDWARE









Features:

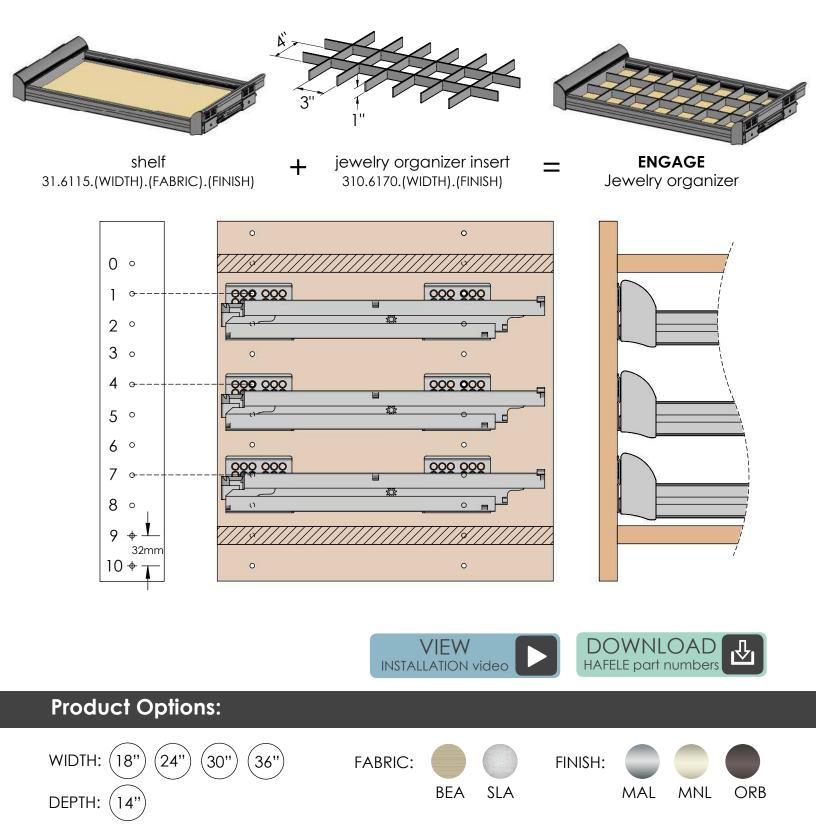
- Configured for jewelry, ties, belts, & sunglasses.
- Designed for alternate configurations
- Spaces can be adjusted to change grid lengths to suit your accessories



 \bigcirc \bigcirc



31.6115.xx.xxx.xxx 310.6170.xx.xxx





ENGAGE divided shelf

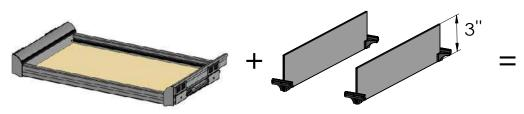


Features:

◈⊼≬ᠿ¶⊷৺

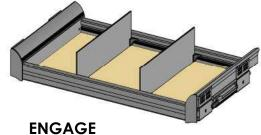
- Configured for jeans, shoes, handbags, hats and shirts.
- Can be customized using 3" tall shelf dividers, with as few or as many needed.
- Dividers can be set at any desired position.

31.6115.xx.xxx.xxx 310.6180.14.xxx

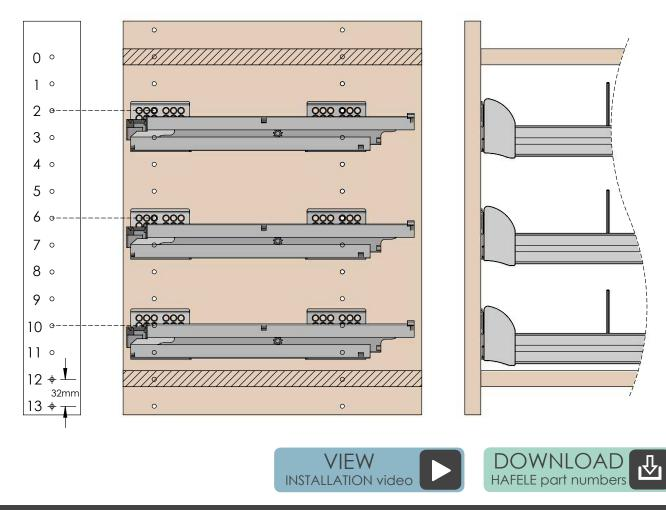


shelf 31.6115.(WIDTH).(FABRIC).(FINISH)

shelf divider 310.6180.14.(FINISH)



divided shelf



Product Options:

14'

24"

WIDTH: (18"

DEPTH:



ENGAGE folding station

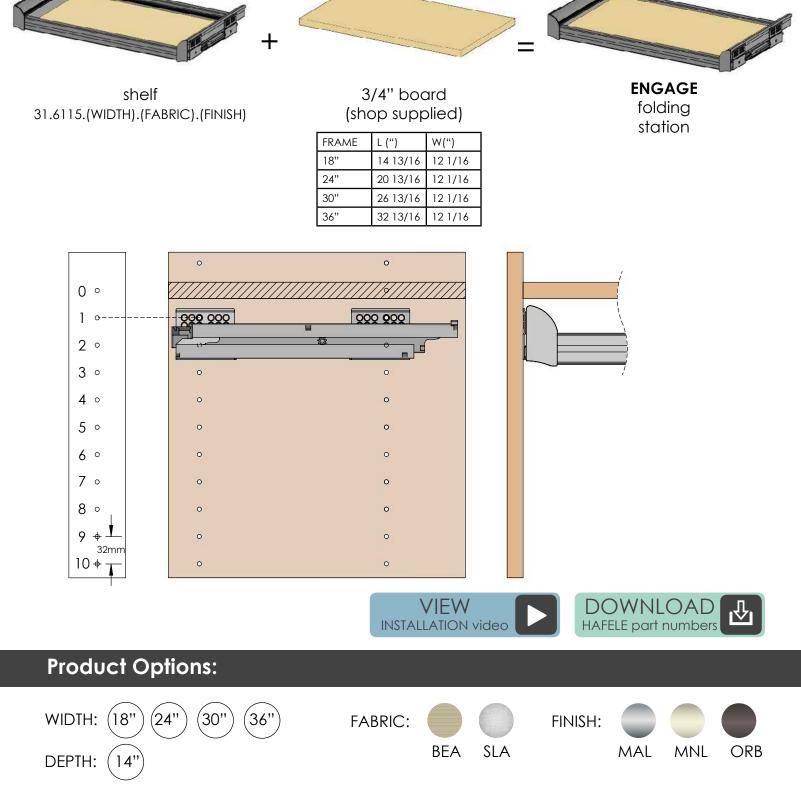


Features:

TAG HARDWARE

- Configured for folding clothes such as shirts, pants, and sweaters.
- Base can be removed and a variety of custom bases can be cut and fitted.

• A clutter free space for folding, that tucks neatly under a fixed shelf.



ENGAGE divided lingerie drawer



18" width - standard with 2 dividers

24" width - standard with 3 dividers

30" width - standard with 4 dividers

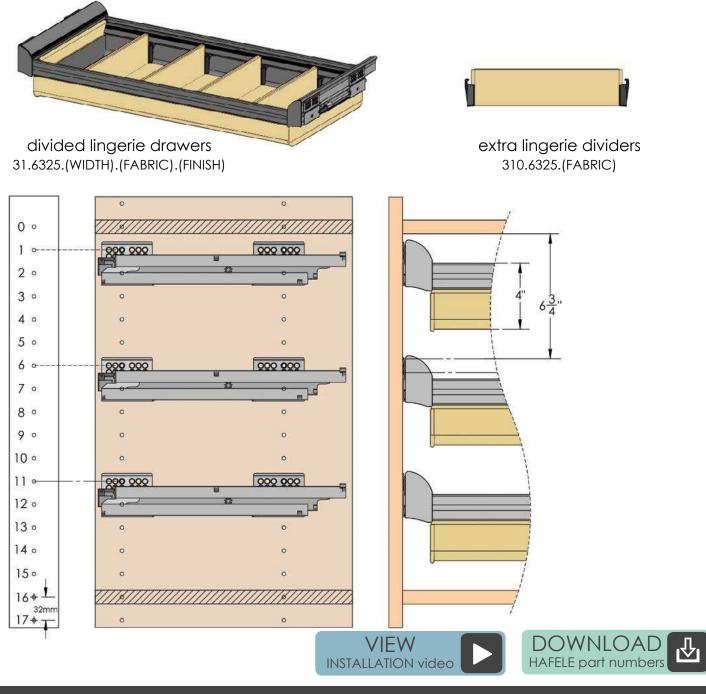
36" width - standard with 5 dividers

Features:

TAG HARDWARE

- Customizable storage compartments that compact to fit your lingerie.
- •Organizes more pieces in less space than a conventional drawer.
- Alternate uses: Roll-up neck tie storage, hair care appliances and athletic apparel.

31.6325.xx.xxx.xxx - 310.6325.xxx



Product Options:



ENGAGE divided deep drawers



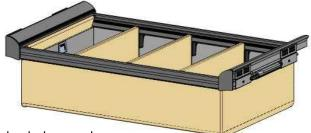
Features:

TAG HARDWARE

a (dt

- Configured for sweaters, jeans, and linen.
- A sophisticated solution to the standard steel wire basket.
- Fully lined fabric basket with a deep divider and rigid wooden base.
- Perfect size to organize, but not too deep to loose things!

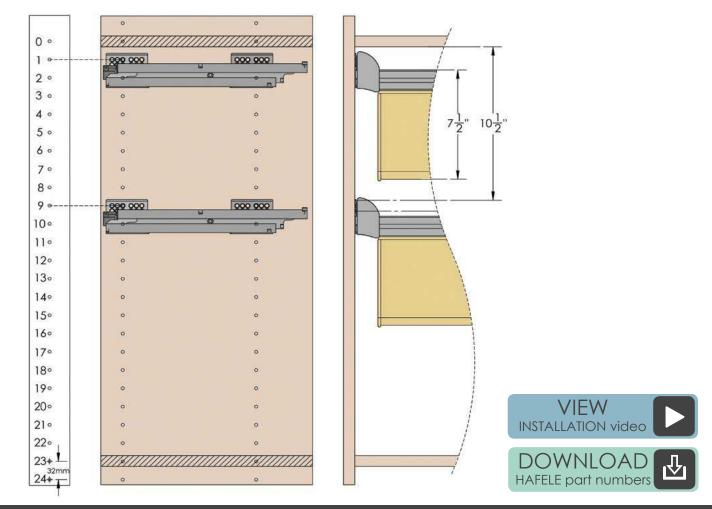
31.6385.xx.xxx.xxx - 310.6385.xxx





extra deep dividers 310.6385.(FABRIC)

divided deep drawers 31.6385.(WIDTH).(FABRIC).(FINISH)



Product Options:



ENGAGE shoe organizer



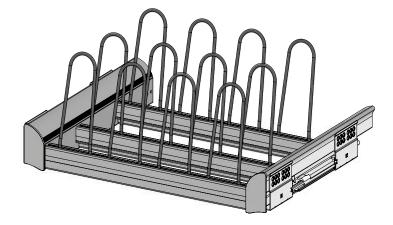
Features:

TAG

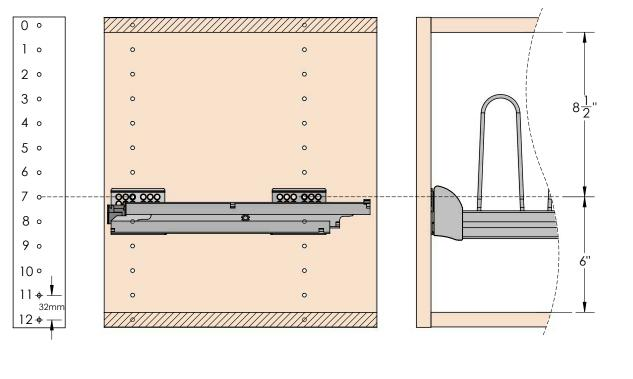
HARDWARF

- Configured for shoes and sandals.
- Holds up to 6 pairs for the 18", 9 pairs for the 24", 12 pairs for the 30" & 15 pairs for the 36".
- Comes with specially designed Sandal Clips to turn the front row into sandal storage.
- Adjustable for varying shoe widths.

31.6415.xx.xxx



ENGAGE shoe organizer 31.6415.(WIDTH).(FINISH)







ORB

ENGAGE laundry organizer

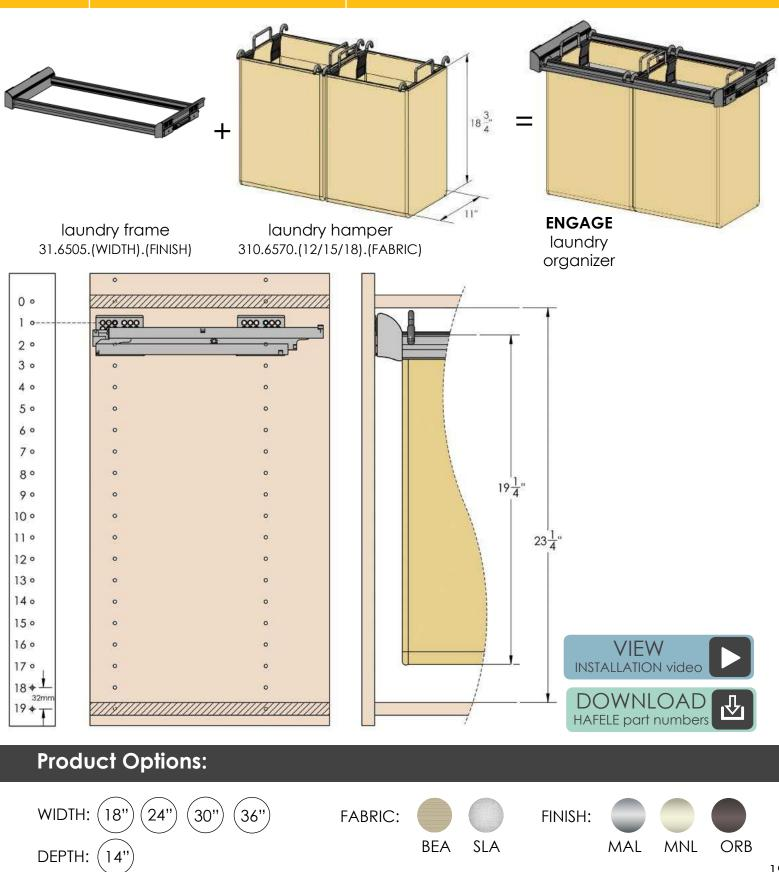


Features:

TAG BARDWARE


- Configured with multiple hampers allowing for easy laundry sorting.
- Sort your articles by color or for dry cleaning; keeps it out of sight.
- Fully lined hamper, easy to clean.

31.6505.xx.xxx 310.6570.12/15/18.xxx





ENGAGE pant organizer



Features:

- A space efficient solution for pant and long skirt storage.
- Plastic sliding strips allow the pant hangers to glide effortlessly and not scratch the frame.
- Recommend 12 hangers for the 18", 18 for the 24", 24 for the 30" and maximum 30 for the 36" wide system.


31.6505.xx.xxx 300.3111.BLK laundry frame pant hanger ENGAGE 31.6505.(WIDTH).(FINISH) 300.3111.BLK pant organizer 0 0 0 ° ///\$// - 3<u>3</u>' 000 000 1 •-000-000 $3\frac{1}{2}$ ø 2 ° 3 ° 4 ° 5 o 6 ° 7 ° 8 ° 0 27" - 31" 90 0 1/210 ° Pant 11 0 Length 12。 0 0 13 ° 0 14 ° 15 • 0 0 16 ° 17。 18 ° 19 0 0 VIEW 20。 0 0 **INSTALLATION video** 21。 2 0 0 0 22+ L DOWNLOAD 32mr $\overline{\mathbf{v}}$ 23+

Product Options:

HAFELE part numbers



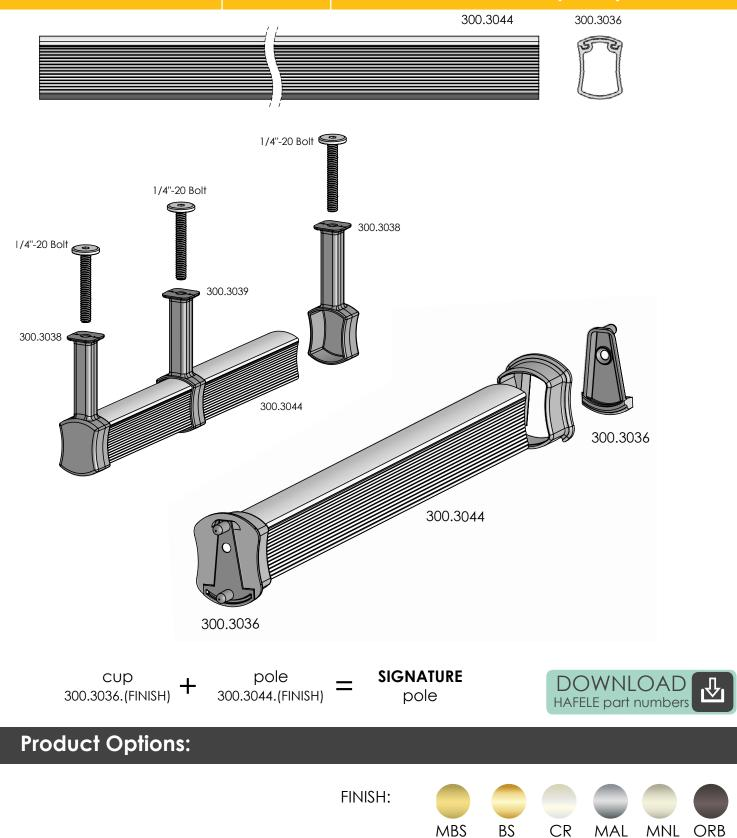
SIGNATURE pole



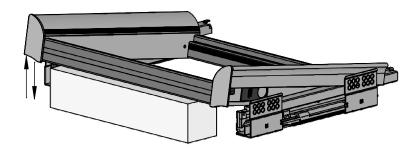
Features:

- The patented design features a plastic cap on top of the pole that provides smooth, quiet gliding of hangers.
- Comes in the standard 8' length that can be cut to size in house.
- Closed caps on both ends for a seamless look.

______300.3044.xxx -300.3036/38/39.xxx

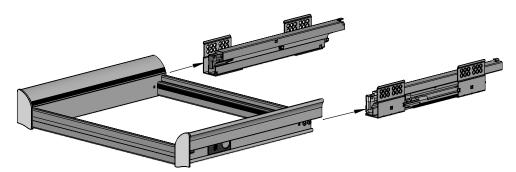


INSTALLATION GUIDE removing slides from frame



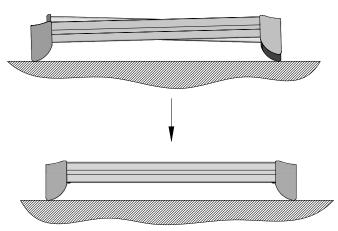
Step 1

Place piece of packing foam on flat surface, lift the front of the frame up and impact the front crossbar on the packing foam piece so that the slides detach from the front of the frame.



Step 2

Push slides backwards to release from rear of frame.



Step 3

Place frame on a flat surface and press lightly on the corners to square the frame. This ensures it is level to install.



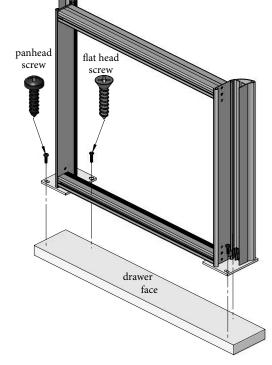
INSTALLATION GUIDE installing drawer face adapters

Step 1

Remove endcaps using a No. 1 Robertson Screwdriver. Be careful not to remove the plastic clips.

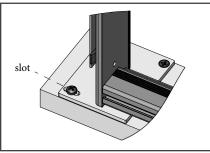
Step 2

Install left and right drawer face adapter plates by using 6 pieces of No. 8 - 1" self tapping screws (supplied).



Step 3

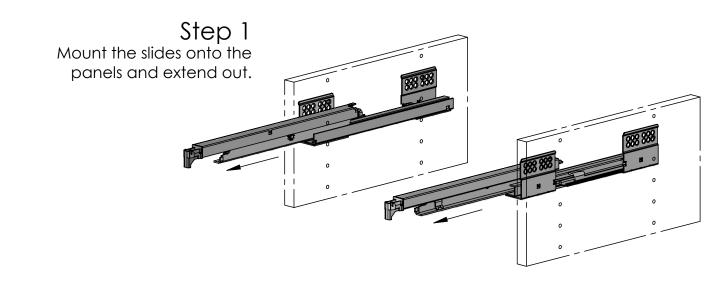
Attach drawer face to plate using pan head screw, mount through slot on plate. Ensure drawer face is centrally located (adjust position on slot if required). Attach flat head screw into countersunk hole.

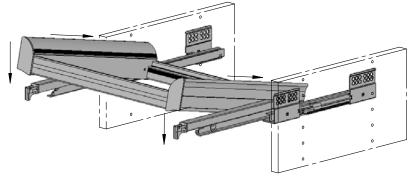






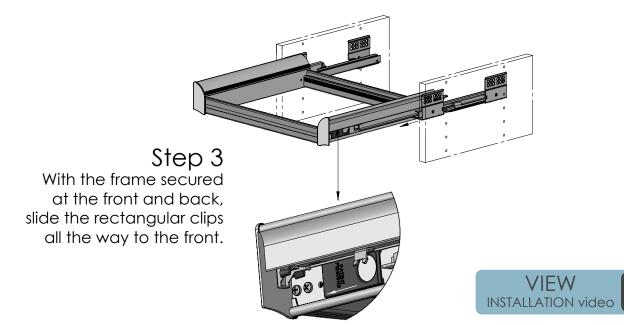
INSTALLATION GUIDE installing the slides and mounting the frame





Step 2

Position frame on extended arms as shown. Push frame back at angle until rear slot engages with tab on back of slide arm. Press front of frame firmly down, snapping the clips onto the slide arms.





Download a complete list of TAG Hardware & HAFELE item codes



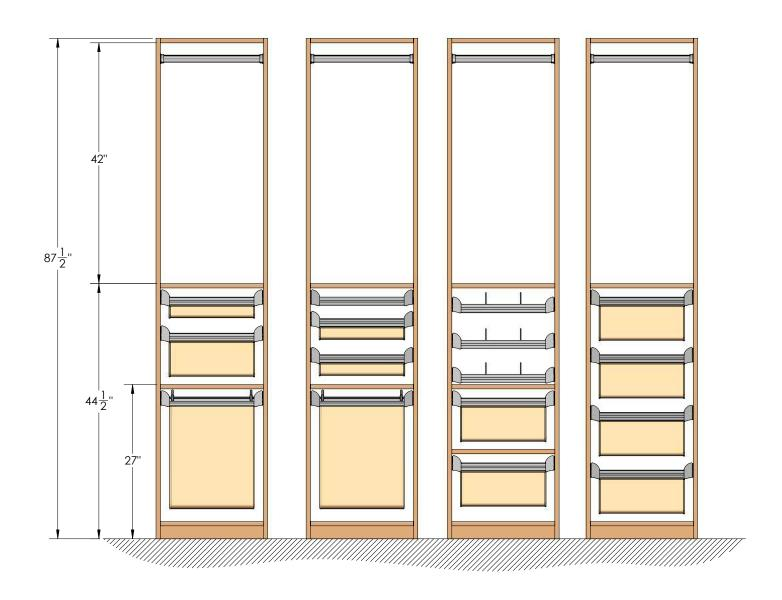
If you need more info on installing the ENGAGE accessories, go to YouTube and search **Tag Hardware ENGAGE Collection**



Copyright © 2015 Tag Hardware. All Rights Reserved.



INSTALLATION GUIDE configurations



INSTALLATION GUIDE configurations

