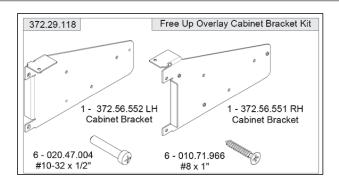
Mounting Instructions

HXFELE

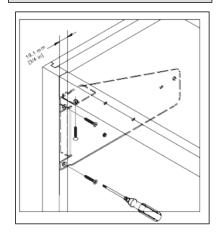
Item No.: 372.29.118

FREE UP OVERLAY CABINET **BRACKET KIT**

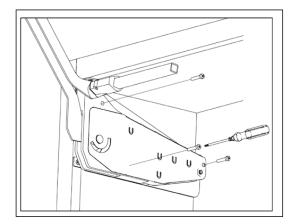


STEP1:

Mount bracket to the frame with 010.71.966

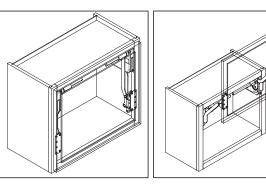


STEP 2: Attach fittings to the bracket with 020.47.004 screws



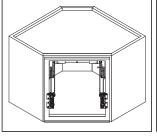
STEP 3:

Follow instructions for door mounting. Note: It is important to account for the thickness of the cabinet brackets 2 mm on each side.

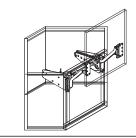


Appliance Garage Closed

Appliance Garage



Corner Appliance Garage



Corner Appliance Garage Open

Closed

